### **PRODUCT INFORMATION**

**Description** 12V DOT/ECE LED High & Low Beam

Adaptive Headlight with Black Inner

Bezel

 Height
 143.00 mm / 5.63 in

 Width
 143.00 mm / 5.63 in

 Depth
 82.50 mm / 3.25 in

**Shape** Round

Outer Lens Material Polycarbonate

Outer Lens ColorClearHousing MaterialAluminumHousing ColorBlackMounting Hardware Description450

**Retrofits** Pedestal 5 3/4" Round Headlights

(PAR46)

Minimum Operating -40 °C / -40 °F

**Temperature** 

**Maximum Operating** 65 °C / 149 °F

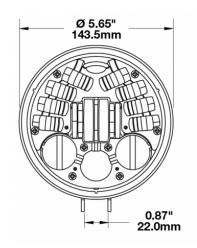
**Temperature** 

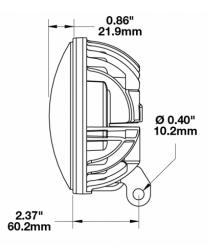
**Product Weight** 2.00 lbs / 0.91 kgs **Shipping Weight** 2.92 lbs / 1.32 kgs

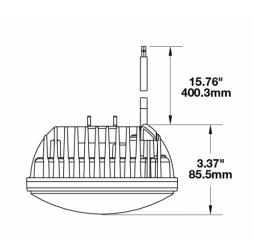




### PRODUCT DIMENSIONS







Print date: 2017-07-26

### **ELECTRICAL SPECIFICATIONS**

Input Voltage12V DCOperating Voltage9-16V DC

**Transient Spike Protection** 150V Peak @ 1 HZ-100 Pul

Black Wire Ground
White Wire High Beam
Yellow Wire Low Beam
Red Wire Front Position

**Current Draw** 1.9A @ 12V DC (Low Beam)

3.2A @ 12V DC (High Beam) .21A @ 12V DC (Front Position)

4.2A @ 12V DC (Low Beam (full Lean))

#### REGULATORY STANDARDS COMPLIANCE











ECE Reg 50 Eco Friendly FMVSS 108 Table XX IEC IP67

### PHOTOMETRIC SPECIFICATIONS

Raw Lumen Output 3,520 (High Beam); 2,120 (Low

Beam)

**Effective Lumen** 1,600 (High Beam); 1020 (Low

Output Beam)

Candela Output 60,000 (High Beam); 8,300 (Low

Beam 5000 K

**Nominal LED Color** 

**Temperature** 

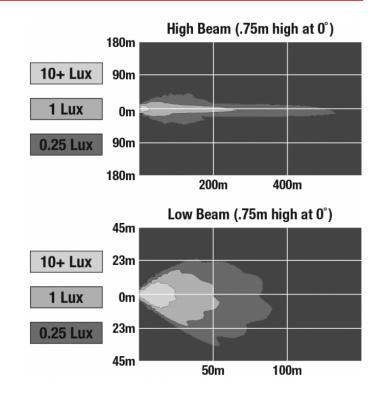
**Beam Pattern(s)** Forward Lighting - High Beam

(DOT/ECE)

Forward Lighting - Low Beam

(DOT/ECE)

Signalization - Front Position



### **APPLICATIONS**



# **INSTALLATION & APPLICATION INFORMATION**

Headlight must be securely mounted and properly aimed such that the beam pattern cut off line complies with all applicable regulations. If you are not familiar with the legal requirements for aiming your headlights, please see a professional service provider. We recommend that headlights are aimed with a headlight aiming system for proper alignment.



### **ADDITIONAL INFORMATION**

Note about Front Position: The front position light is a requirement outside the United States. **If your bike is operated in the United States you do NOT need to connect this wire (red)** unless your bike is equipped with a front position light.

# **RELATED PRODUCTS**



Part Number 0552291 12V DOT/ECE LED High & Low Beam Adaptive Headlight with Chrome Inner Bezel

